REGULATED MEDIATION SUMMARY REPORT March 2023

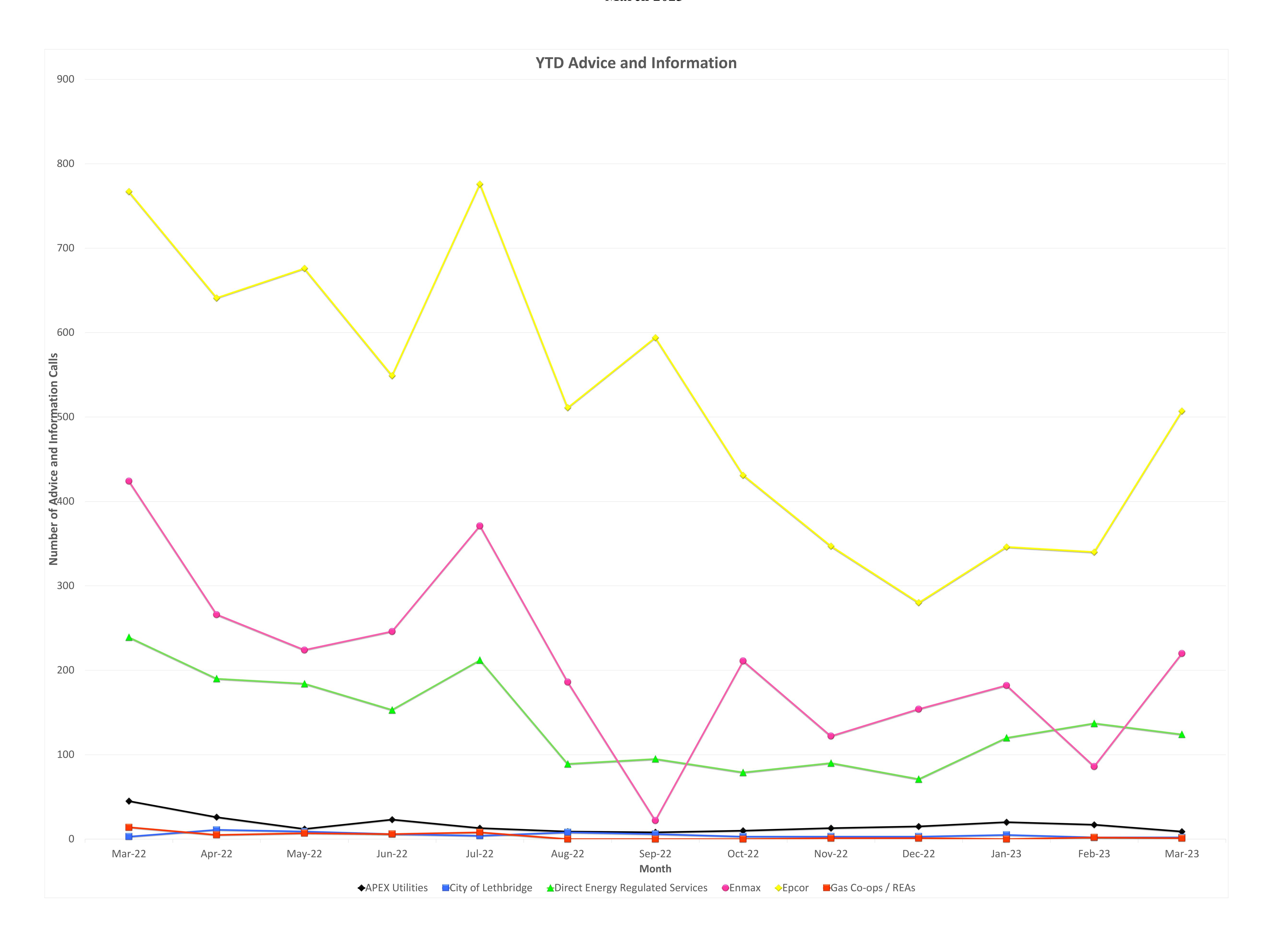
Category	APEX Utilities		CITY of LETHBRIDGE		DIRECT ENERGY		ENMAX		EPCOR		GAS CO-OP/REA	
	Advice and Information	Mediation										
Billing	1	0	0	0	26	10	13	1	54	16	0	0
Carbon Levy	0	0	0	0	5	0	0	0	0	0	0	0
Contracts	0	0	0	0	1	0	1	0	9	0	0	0
Customer Service	0	0	0	0	24	0	105	0	230	1	0	0
Disconnection	0	0	0	0	6	2	6	3	22	8	1	0
Distribution	2	0	1	0	3	1	0	0	5	0	0	0
Education	4	0	1	0	47	0	84	0	144	2	0	0
Metering	0	0	0	0	0	0	2	0	3	1	0	0
Other	2	0	0	0	12	2	9	1	40	2	0	0
Total	9	0	2	0	124	15	220	5	507	30	1	0

The calls reported above reflect calls and emails directly from the consumer to the UCA and do not reflect direct calls to the retailers. Because each consumer contact can pertain to more than one issue or retailer, the number of issues listed above may be greater than the actual number of consumer contacts received by the UCA.

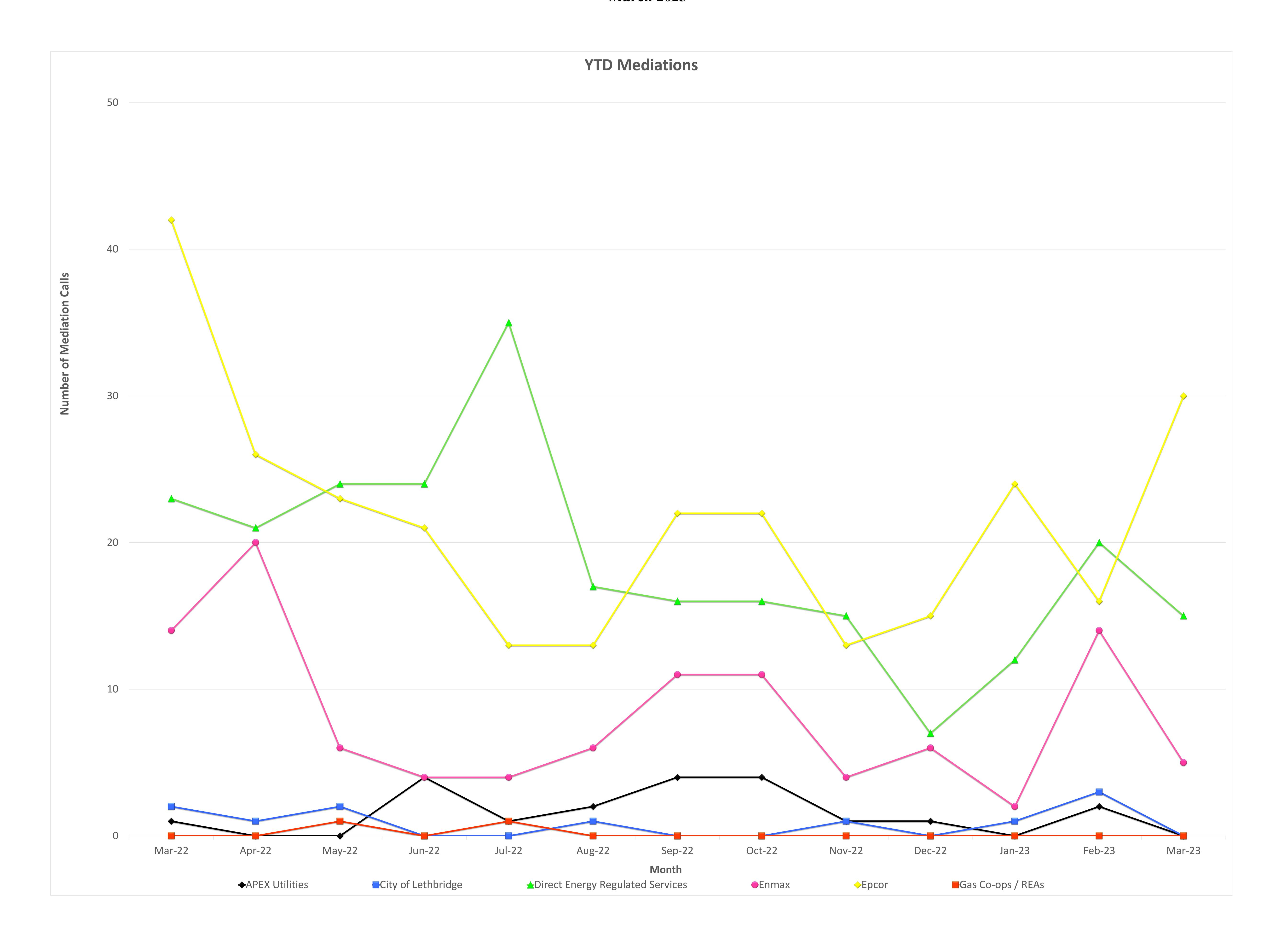
The total number of issues presented are straight data tracked by the UCA Mediation Team for the specified date range and do not reflect the wide variations in the size of each company's customer base. Service Providers vary in size from ~10,000 customers to several million customers.

Calls listed under Advice and Information reflect a consumer calling with general questions. Mediations are when the UCA is required to contact the energy company for assistance; not all mediation calls are necessarily complaints against the company

REGULATED MEDIATION SUMMARY REPORT March 2023



REGULATED MEDIATION SUMMARY REPORT March 2023



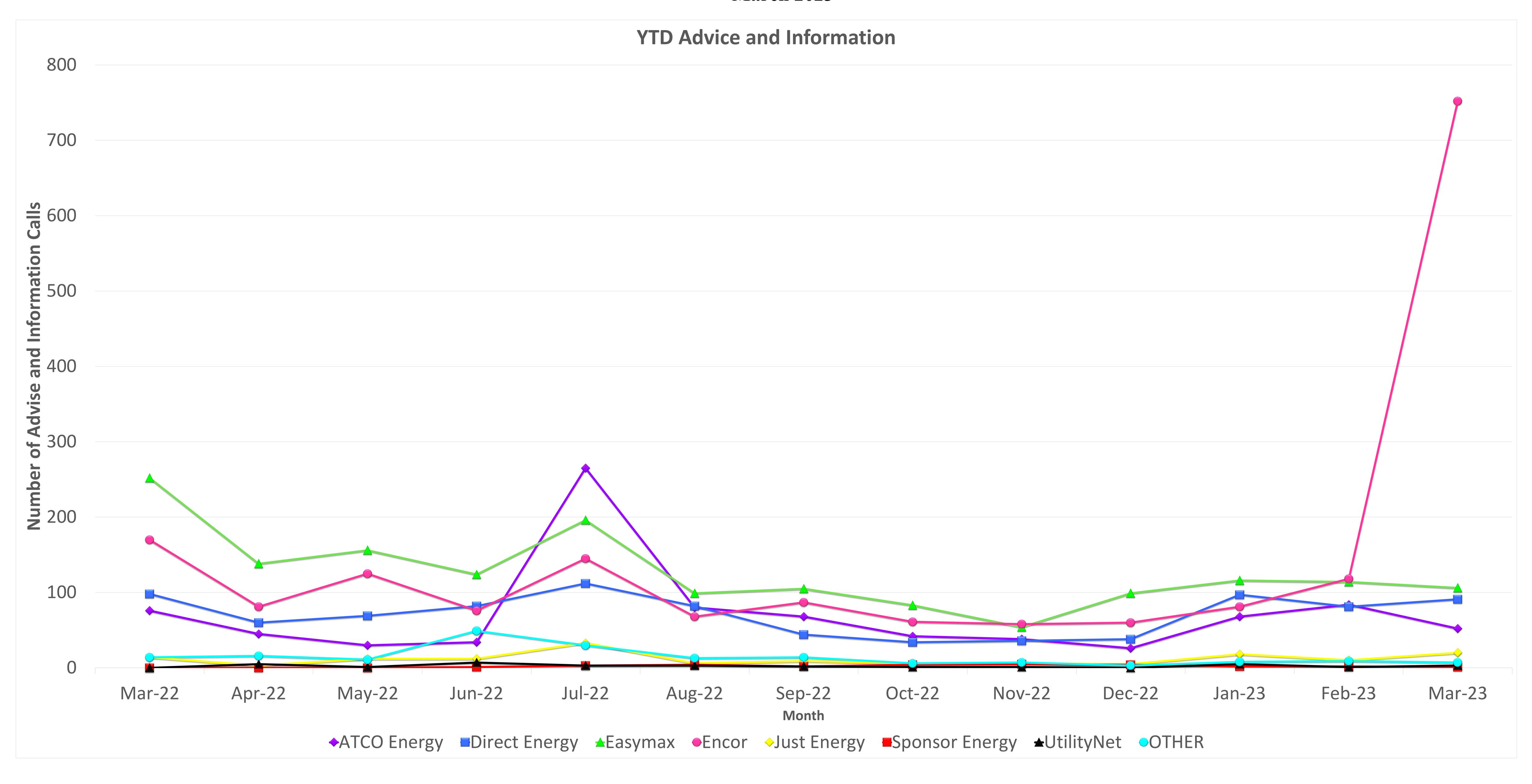
COMPETITIVE MEDIATION SUMMARY REPORT March 2023

	ATCO Energy		Direct Energy		Easymax		Encor		Just Energy		Sponsor Energy		UtilityNet		OTHER	
Category	Advice and Information	Mediation														
Billing	10	1	13	10	8	5	31	1	5	0	0	1	0	0	2	1
Carbon Levy	1	0	0	0	1	0	0	0	0	0	0	0	0	0	0	0
Contracts	4	0	8	6	6	3	40	1	0	2	0	1	1	0	0	0
Customer Service	14	0	36	1	42	0	402	0	0	0	0	0	0	0	1	0
Disconnection	3	1	0	0	0	0	1	0	0	0	0	0	0	0	0	0
Distribution	2	0	1	0	0	0	2	0	0	0	0	0	0	0	0	0
Education	13	0	21	2	42	0	263	0	7	0	1	0	0	0	4	0
Metering	1	0	1	0	0	0	2	1	0	0	0	0	0	0	0	0
Other	4	1	11	1	7	2	11	1	8	0	0	0	2	0	0	0
Total	52	3	91	20	106	10	752	4	20	2	1	2	3	0	7	1

The calls reported above reflect calls and emails directly from the consumer to the UCA and do not reflect direct calls to the retailers. Because each consumer contact can pertain to more than one issue or retailer, the number of issues The total number of issues presented are straight data tracked by the UCA Mediation Team for the specified date range and do not reflect the wide variations in the size of each company's customer base. Service Providers vary in size from ~10,000 customers to several million customers.

Calls listed under Advice and Information reflect a consumer calling with general questions. Mediations are when the UCA is required to contact the energy company for assistance; not all mediation calls are necessarily complaints against the company.

COMPETITIVE MEDIATION SUMMARY REPORT March 2023



COMPETITIVE MEDIATION SUMMARY REPORT March 2023

